COMBi-WR4

Pedestrian Reach Stacker

The first purpose built 4-way pedestrian reach stacker combining multi-directional travel, innovative features and effortless operation.





Patented Multi-Position Tiller Arm

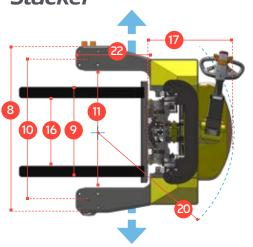


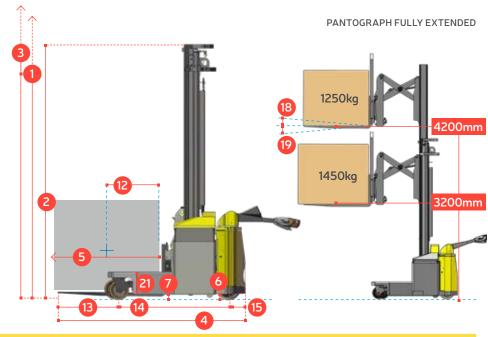










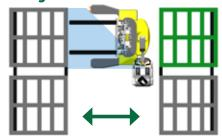


REF.	DESCRIPTION	STD.	OP.	TIONAL
1a	Max. Lift Height	3000mm	4200mm	4900mm
1b	Free Lift Height	900mm	1500mm	1850mm
2	Height Mast Closed	2100mm	2700mm	3050mm
3	Max. (Mast Raised)	4200mm	5400mm	6100mm
4	Overall Length	1950mm		
5	Fork Travel	590mm		
6	Ground Clearance Under Mast	80mm		
7	Ground Clearance to Centre of Wheelbase	50mm		
8	Width	1512mm		
9	Outside Spread of Fork Arms	815mm		
10	Track Front	1292mm		
11	Frame Opening	1058mm		
12	Load Centre Distance	600mm		
13	Overhang Front	655mm		
14	Wheelbase	1120mm		
15	Overhang Back	175mm		
16	Fork Side Shift	80mm Left / 80mm Right		
17	Length from Face of Fork	880mm		
18	Fork Backward Tilt	3°		
19	Fork Forward Tilt	3°		
20	Minimum Outside Radius	1350mm		
21	Leg Height	282mm		
22	Leg Length	530mm		
Α	Capacity	1450kg @ 3200mm Lift		
В	Unladen Weight	2600kg	2700kg	2800kg
C	Maximum Ground Speed		6 km/h	
D	Gradeability	5 %		
Е	Battery Capacity	24V / 270 Ah		
F	Fork Section	35mm x 100mm x 1070mm		
G	Front Tyre x 4 (Polyurethane)	OD 200mm / Width 50mm		
Н	Rear Tyre (Vulkollan)	OD 250mm / Width 75mm		
-1	Standard Colour	Yellow & Grey		
J	AC Electric Traction Motor	24 V / 2.5 kW		
K	AC Electric Pump Motor	24 V / 5 kW		

Standing to the side of the stacker eliminates the risk of being trapped or

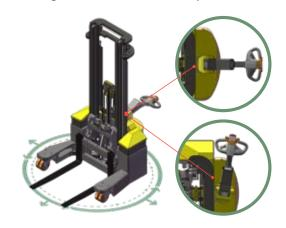
crushed whilst allowing the Combi-WR to operate in very narrow aisles.

International Application No. PCT/ EP2012/067238 Multi Position Tiller; GB Patent No. 2531778; International Patent Application No. PCT/EP2015/074906.



Superior safety with Combilift's patented Multi-Position Tiller Arm

The tiller can be turned to the left or right to allow the operator to remain at the side. This enables full visibility of the load and forks, while maintaining full steering control, providing greater awareness of the surroundings for enhanced overall safety.



Features Include:

- Pantograph
- Power Steering
- AC Motor Technology
- 1200mm High Load Back Rest
- Rear Wheel Drive
- · 80/80mm Side Shift
- Patented Multi-Position Tiller Arm

Distributed by:

COMBILIFT HAS A POLICY OF CONTINUOUS PRODUCT DEVELOPMENT AND RESERVES THE RIGHT TO ALTER SPECIFICATIONS WITHOUT PRIOR NOTICE. SPECIFICATIONS AND/OR DIMENSIONS MAY VARY FROM THOSE ILLUSTRATED IN SOME COUNTRIES.